

Crisis Management During Extreme Weather Events

- Martin Hobbs
- Head of Asset Resilience
- Highways Agency, United Kingdom
- martin.hobbs@highways.gsi.gov.uk




Safe roads, reliable journeys, informed travellers



0. CONTENT

- 1. Introduction
- 2. The Highways Agency's Responsibilities and Resources
- 3. Development of Crisis Management Manual
- 4. Crisis Management Approach
- 5. Incident Escalation
- 6. Situational Awareness and Reporting
- 7. Miscellaneous Aspects
- 8. Benefits and Conclusions





1. INTRODUCTION

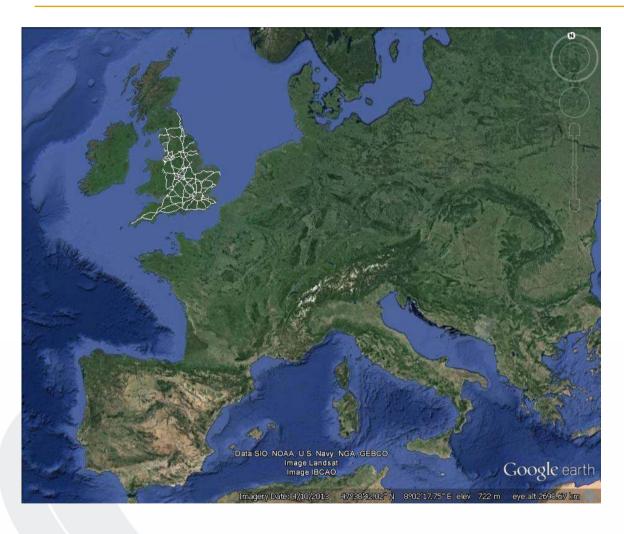








2. HIGHWAYS AGENCY'S RESPONSIBILITIES



- Trunk road network in England (UK)
 - Motorways
 - Major 'A' Roads
- 6,900km
 - 2% road network
 - 66% Heavy Good Vehicle (HGV) mileage
- Economic 'backbone'



2. HIGHWAYS AGENCY'S RESOURCES

- Traffic Officer and vehicle recovery services
- Winter service delivery and incident support contractors
- Regional Control Centres with links to emergency services/responders
- National Traffic Operations Centre











3. DEVELOPMENT OF CRISIS MANAGEMENT MANUAL

Treats to Resilience

- Major organised events
- Serious traffic collisions
- Natural hazards severe weather, flooding, ash, fire
- Serious crime metal theft
- Acts of terrorism including cyber attack
- Protest action, pandemic flu, fuel/salt shortage

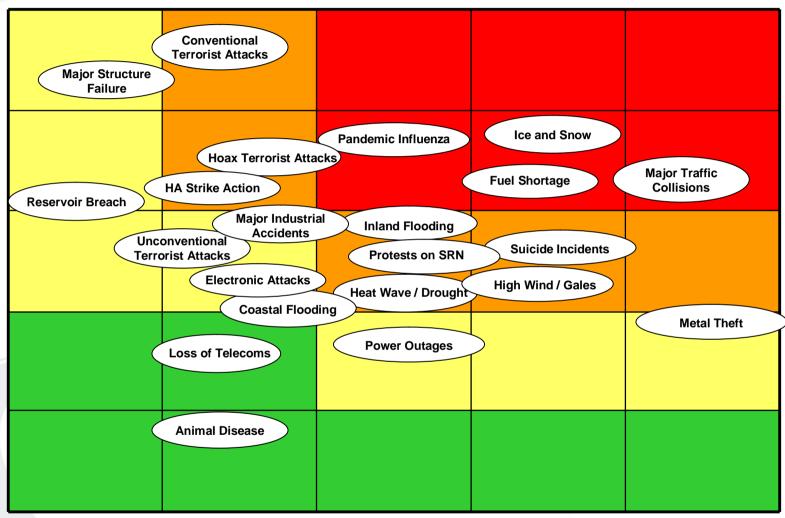








LIKELIHOOD





IMPACT

4. CRISIS MANAGEMENT APPROACH

Types of Crisis

- Immediate sudden event such as major road traffic collision
- 'Rising Tide' event severe weather, salt shortage

Command and Control Approach

- Gold Strategic
- Silver Tactical
- Bronze Operational

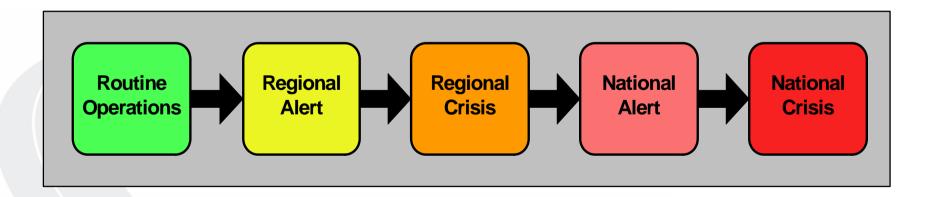
All levels cover coordination and planning of response



5. INCIDENT ESCALATION - OVERVIEW

Five levels of Escalation

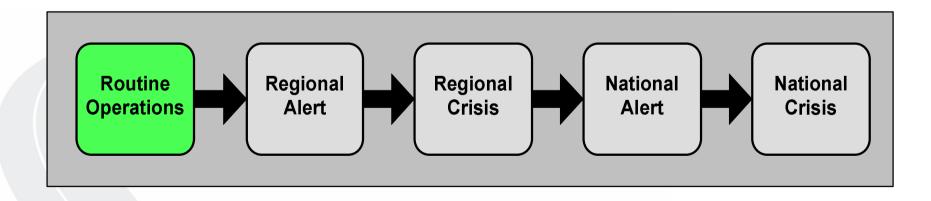
- Ensures appropriate coordination for different situations
- Shows who has overall responsibility at each level
- Gives trigger points for proportionate escalation of reporting
- Ensures clarity and avoids duplication at busy times
- Training, briefing and exercising





5. INCIDENT ESCALATION – ROUTINE OPERATIONS

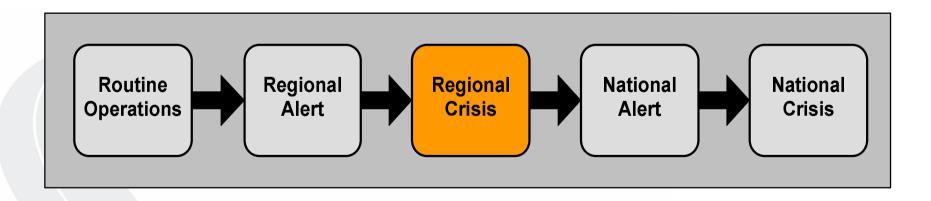
- Covers almost all critical incidents, including full closures and localised severe weather
- Incidents managed at bronze and/or silver level
- Response provided using existing guidance and procedures Traffic Officers, vehicle recovery providers, service providers and emergency services working together to resolve situation





5. INCIDENT ESCALATION - REGIONAL CRISIS

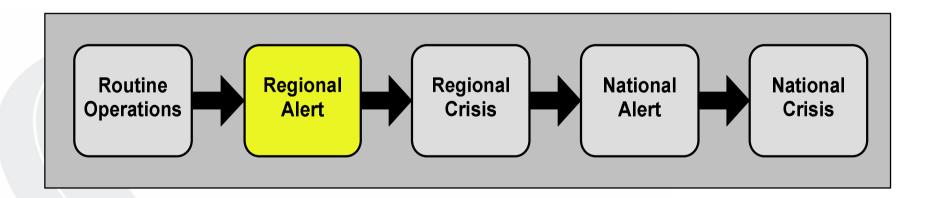
- Incidents or situations with significant widespread impact such as severe weather or flooding across region
- Or major incident with impact on large numbers of people
- Managed at Bronze, Silver and Gold command levels
- Regional Crisis Management Team established chaired by a director or senior manager





5. INCIDENT ESCALATION - REGIONAL ALERT

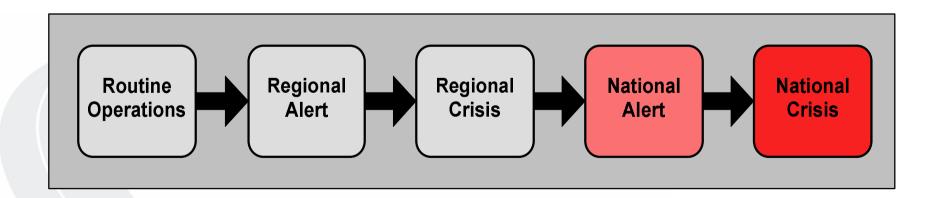
- Declared in situations where the likelihood of a Regional Crisis is significantly increased
- Heightened state of readiness and monitoring
- Coordinated planning activity between teams and organisations
- Could be short term risks (few days) severe weather or long term risk (weeks or months) - unstable structure





5. INCIDENT ESCALATION - NATIONAL ALERT/CRISIS


- Incidents or situations significantly affecting more than one region or with national implications
- Threat or occurrence of terrorist activity
- National and/or international media
- Ministerial/political interest





6. SITUATIONAL AWARENESS AND REPORTING

- Overview
- **National Network Overview Reports**
- Regional Commonly Recognised Information Picture (CRIP)
- **National CRIP**
- **Battle Rhythm**







7. MISCELLANEOUS ASPECTS

- Mutual Aid and Staff Welfare
- Dealing with the Media
- Stand Down Process







8. BENEFITS AND CONCLUSIONS

- Crisis management approach available in advance of and during any threat/event
- Facilitates a very effective response
- Common understanding across organisation

Resulting outcome:-

- Improved network resilience
- Keeps traffic flowing freely
- Better informed customers

